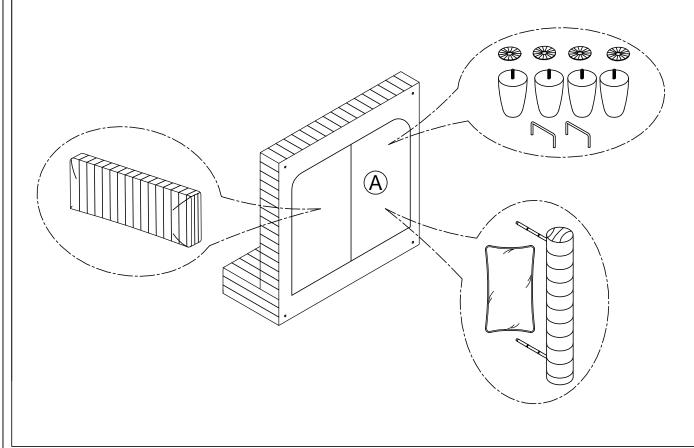
## **ASSEMBLY INSTRUCTION**

ITEM NO: 9688GY-AC / ARMLESS CHAIR.

LEGS, HARDWARE, BACK CUSHION, PILLOW, HEADREST ARE STORED IN THE BOTTOM OF THE SEAT, PLEASE TAKE OUT FOR ASSEMBLY.

NO.	PARTS LIST	QTY	DESCRIPTION
А		1	Seat Frame
В		1	Seat Cushion
С	<b>PITTINA</b>	1	Headrest
D	40"*17-1/2"	1	Back Cushion
Е	27-1/4"*15-1/4"	1	Pillow
F	Ø3-1/8"*5-1/8"	4	Wooden Leg
G		4	Washer
Н		2	Connector

#### STEP 1:

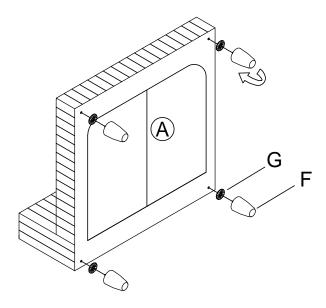


MADE IN VIETNAM Page: 1/3

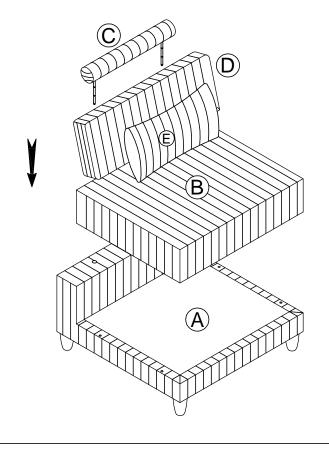
#### **ASSEMBLY INSTRUCTION**

ITEM NO: 9688GY-AC / ARMLESS CHAIR.





### STEP 3 (Completed):





#### CARE INSTRUCTION FOR FABRIC FURNITURE

In order to maintain the original appearance of your fabric funiture, please follow below simple care procedures.

°Avoid exposing furniture directly to sunlight or heating and air conditioning outlets. Exposure to sunlight or heating and air conditioning outlets will fade/damage fabric.

°Wipe gently with a damp soft cloth to remove dust, dirt and any grime build up.

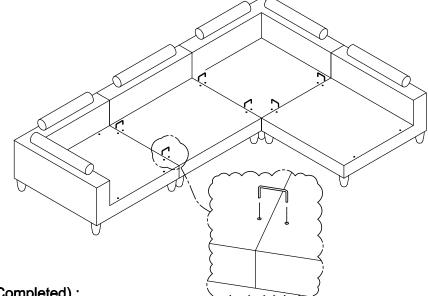
MADE IN VIETNAM Page: 2/3

# **ASSEMBLY INSTRUCTION**

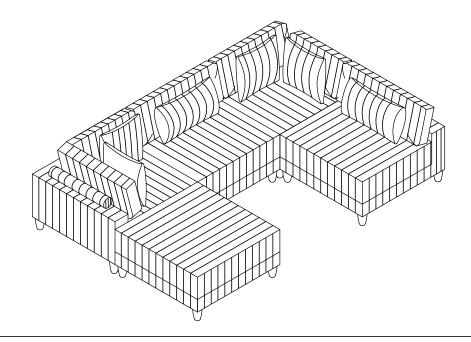
ITEM NO: 9688GY

NO.	PARTS LIST	QTY	DESCRIPTION
A		2	9688GY-AC
В		2	9688GY-CR
С		1	9688GY-4









MADE IN VIETNAM Page: 3/3